



Improving our region's water quality

A Homeowner's Guide to Protecting Our Watershed


Table of Contents

Introduction	1
Understanding the Wet Weather Problem	
Solving the Problem	
Lawn and Garden Care	
Landscaping	5
Rainspouts	6
Vehicle Maintenance and Washing	7
Pet Waste and Trash	8
About 3 Rivers Wet Weather	9



interest in helping to

protect our watershed. Nearly
each time it rains in Southwestern
Pennsylvania, our rivers and
streams are overwhelmed
with polluted stormwater and
untreated sewage. This problem
is widespread and complex—
it crosses all geographic
boundaries affecting city



neighborhoods and suburban communities alike. But by working together and making positive changes in our own backyards, we can

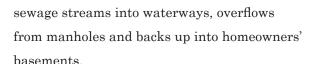


help to safeguard our water resources and protect our watershed for generations to come.

Understanding the Problem

When it rains or snow melts, extra stormwater

gets into our sewage collection system through direct connections or through leaky, cracked pipes. This extra volume of water overloads the sewage system pipes causing raw sewage to overflow at hundreds of locations before ever reaching the treatment plant. Untreated



And the effects of wet weather can last for days. During the recreational boating season, May 15-September 30, Allegheny County issues river advisories to warn individuals using the rivers to limit water contact when sewage overflows have likely contaminated the rivers with bacteria and viruses. Each time a river advisory is issued, it could last for several days after a rainfall. On average, river advisories are in effect at least half of the recreational season.

Untreated sewage isn't the only problem.

Polluted stormwater runoff carries pollutants such as pet waste, oil, dirt and litter, chemicals and lawn fertilizers directly to the streams and rivers, where they can harm the water quality. Even if your home is not near a stream or river, the runoff flows down

the street into a ditch or storm drain that eventually empties into a stream or lake, carrying pollutants with it.

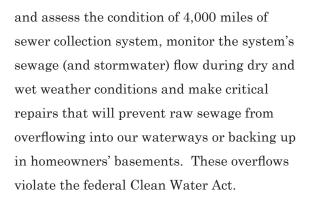


Solving the Problem

The good news is municipal officials across Allegheny County have begun working

cooperatively to solve the sewage and stormwater overflow problem.

Communities in the ALCOSAN (Allegheny County Sanitary Authority) service area are working to comply with administrative consent orders signed in 2004 that require municipalities to map



By 2010, ALCOSAN communities will likely spend \$500 million collectively to comply with the current administrative consent orders. With the help of 3 Rivers Wet Weather, the region already has saved up to \$20 million dollars by tackling compliance activities cooperatively.

System-wide projects coordinated (and partially funded) by 3RWW, such as mapping the collection system using global positioning

satellite technology and developing a regional flow monitoring plan, have been more cost-



effective when
developed and
implemented on a
watershed basis.
These projects
also will give
municipalities access
to standardized,
consistent data to
develop an effective
long-term plan for

operating and maintaining the region's sewage collection system in the decades to come.

In addition to complying with municipal consent orders, communities must also follow stormwater regulations that require them to reduce and manage stormwater runoff in their communities.

It's critical that we all take an active role in protecting our watershed. This guide is meant to provide homeowners with simple, yet effective ways to help manage stormwater beginning in our own backyards.

For more information on the wet weather issue, updates on local progress, and educational materials, visit www.3riverswetweather.org.

Lawn and Garden Care

• Use herbicides, pesticides and fertilizers sparingly. Lawns and many plants often do not need much fertilizer, if any at all. Inexpensive soil testing (under \$10) can help determine whether fertilization is even needed. Visit the Penn State Cooperative Extension web site for information on their soil fertility testing program (www.aasl.psu.edu/SSFT.HTM)**



- Mow your lawn at the proper height. Grass thrives at three inches—it slows runoff, resists drought and needs less fertilizer. Mowing too close creates favorable conditions for weeds.
- Don't bag grass clippings. Leave them on the lawn as a natural fertilizer.
- Clean your lawn mower and/or spreader equipment on the lawn or other vegetated area, so chemicals and excess fertilizer can be absorbed into the ground. Never wash your equipment over a storm drain.



- Never fertilize before a rainstorm as the stormwater will carry pollutants down into the storm drains and into our waterways.
- Be sure fertilizer stays on the lawn. If it falls on paved surfaces (sidewalks, driveways, etc.), it will be picked up by stormwater during wet weather.
- Mix compost with your soil to reduce the amount of fertilizer necessary.
- Use environmentally friendly garden products.
 Organic fertilizers release nutrients more slowly.



Over 50% of lawn owners fertilize their lawns, yet only 10-20% perform soil tests to determine the necessity.*

Landscaping

• Plant trees and other vegetation on your property. Depending on the species, a single tree can absorb hundreds of gallons of rainfall during a single storm. As a bonus, well-placed trees around your home can reduce air conditioning and winter heating bills. For guidelines on planting trees, visit www.arborday.org or www.americanforests.org.**





• Use contained planters for flowers, shrubs, and ground cover. They can be used to absorb stormwater on sidewalks, parking areas, backyards and other impenetrable surfaces. Choose native drought and saturation-tolerant plants for containers. For more information on container gardening or creating your own planters, visit www.taunton.com, www.hgtv.com or www.diynetwork.com.**

Did you know...

- Planting a tree within 50 feet of a house can increase its sale price by IO-15%. (University of PA)
- Just three well-placed trees around a home can lower air conditioning bills by up to 50 percent, and windbreak trees can reduce winter heating bills by up to 30 percent.
- Trees absorb stormwater.
 A city's urban forest can reduce peak storm runoff by 10 to 20 percent. (USDA Forest Service)
- One inch of rain on a 1,000 square foot roof results in 625 gallons of stormwater.
- 27,200 gallons of water fall on a one-acre yard during a oneinch rainfall.*
- 16 times more stormwater runoff is produced by a one-acre parking lot compared to a one-acre meadow.*

Rainspouts

• Check with your municipality to see if you need to disconnect your rainspouts from the sewer system. You may live in a community with a separate sanitary sewer system designed






to carry sewage
in a separate
set of pipes from
stormwater. It
is illegal for
rainspouts (or
any stormwater
drain) to be
connected to
a separate
sanitary

sewer system. Some communities have a combined system, which transports sewage and stormwater in the same set of pipes.

• Install a rain barrel. Whether you live in a community with a combined sewer system or a separate sanitary sewer system, rain barrels can help to reduce sewage overflows by capturing stormwater runoff from your roof. (You are collecting water that might normally get into and overwhelm the sewer system.) As an added bonus, you save money on your water bills and you have ready access to the perfect water

source for your garden during dry weather. You may be able to purchase a rain barrel at your local nursery, home improvement store or online. (While there are many online rain barrel distributors, here are a few we found: www.cleanairgardening.com, www.composters.com and www.riversides.com.**



Vehicle Maintenance and Washing

Keep your vehicle tuned to reduce oil use. Check it regularly for drips or oil leaks and fix them promptly.

- When changing oil or performing engine work, use a drip pan or drop cloth to capture solvents or oil.
- Use as little water as possible to clean spills, leaks and drips. Use rags and dry absorbent materials such as kitty litter.
- Recycle used motor oil. Many auto supply stores, car care centers and gas stations will accept used oil. Motor oil can also be taken to one of Southwestern Pennsylvania's household hazardous waste collection sites. Visit www.

prc.org for dates and locations.

• Never dump motor oil, antifreeze, transmission fluid or any other chemical on the ground, down a storm drain, catch basin

runoff directly into our waterways.

or road ditch. It can be carried by stormwater

Recycling one gallon of used oil can generate enough electricity to run the average household for almost 24 hours.



• Take your vehicle to a commercial car wash to be cleaned, especially if you plan to clean the bottom of the car. Most car washes reuse water several times before sending it for treatment to the sewage treatment plant. Since the water

is treated, it prevents harmful phosphates (from the soap) and other pollutants (grease, oil) from getting into our waterways.

• If you wash your car at home, do it on gravel, grass or another penetrable surface, so the ground

can filter the dirty wash water naturally.

- Use a hose that turns off when unattended to save water.
- Use soap sparingly and try to use non-phosphate detergents. When you're done, empty the bucket of soapy water down the sink, not on the pavement.

180 million gallons of used oil is disposed of improperly each year. *



One quart of oil can pollute 250,000 gallons of a drinking water source.*

Pet Waste and Trash

- Scoop the poop. When taking your dog for a walk, carry a small bag and scoop for collecting pet waste to prevent it from being washed into our waterways during a rainstorm.
- When possible, flush the pet waste down the toilet, so it will be treated at a sewage treatment plant.
- Dig a small trench in your yard, toss the waste in the trench, and cover it with a layer of leaves, grass clippings and dirt.



• Don't litter. Everything thrown on the ground—gum and gum wrappers, cups, cigarette butts, etc.—can be carried by stormwater runoff directly into our streams and rivers. This type

of pollution is one of the most easily prevented.

- Carry a small bag for trash in your vehicle to eliminate the temptation to throw litter out the window.
- Dispose properly of household hazardous products, typically found in the kitchen, bathroom, garage, workshop and garden.
- Contact the Pennsylvania Resources Council (www.prc.com) for dates and locations of



the Southwestern Pennsylvania Household Hazardous Collection Days. The following materials are accepted: aerosol cans; automotive fluids (motor oil, transmission fluid, antifreeze, kerosene, brake fluid); batteries (household, automotive); chemistry sets; cleaners (ammonia, drain openers, acid cleaners,

oven cleaners); mercury thermometers; paint products (latex, oil based, alkyd based, arts/crafts chemicals, rust preservatives, creosote, water sealers, paint thinners, furniture strippers); pesticides/garden (rodent killers,

weed killers, mothballs, fertilizer); photo chemicals; pool chemicals.

insecticides,



According to the U.S.
Environmental Protection
Agency, an average home can
easily accumulate 100 pounds of
household hazardous waste.

About 3 Rivers Wet Weather

3 Rivers Wet Weather (3RWW) was created in 1998 to support municipalities in Allegheny County in tackling the region's wet weather problem. Founded jointly by the Allegheny County Health Department (ACHD) and the Allegheny County Sanitary Authority (ALCOSAN), 3 Rivers Wet Weather is funded by federal, state and local resources.

The nonprofit organization is committed to improving the quality of Allegheny County's water resources by helping communities address untreated sewage and stormwater overflowing into the region's waterways. To promote the most cost-effective, long-term, sustainable solutions, 3RWW provides financial grants, advocates inter-municipal partnerships, coordinates regional, system-wide projects and educates the public.

In 2001, 3RWW organized municipal officials from each of the ALCOSAN communities into three basin groups east, north and south of Pittsburgh's three rivers. The Eastern, Northern and Southern Basin Groups has since met regularly to learn about new regulations, share resources and begin developing strategies for cost-effective basin-wide solutions to sewer system rehabilitation. The Basin Groups are also charged with exploring regionalization options for managing and operating the municipal collection system in the future.

In early 2004, communities signed an Administrative Consent Order from the Environmental Protection Agency identifying initial activities for correcting the sewage overflow problem. 3 Rivers Wet Weather helped facilitate the communication and process between these municipalities and the regulatory agencies, and will continue to help communities coordinate the assessment and evaluation activities outlined in the orders.

With the cooperation and involvement of communities throughout the ALCOSAN service area, 3 Rivers Wet Weather is committed to finding and implementing a regional solution to the wet weather overflow problem.



Improving our region's water quality

^{*} Facts throughout this guide provided by the Center for Watershed Protection. www.cwp.org

^{**} Web site references should not be considered a comprehensive list, nor are they an endorsement by 3RWW of the company/organization associated with the web site. These web sites are simply provided as reference for homeowners in their effort to help protect our watershed.